



Applicable with:

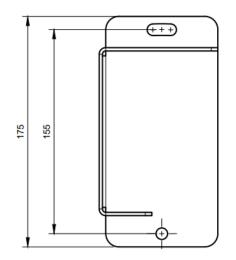
- TI 2000 T
- TI 500 T
- TI 200 T

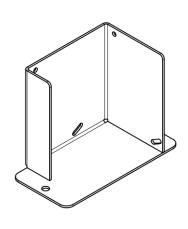
Additional information:

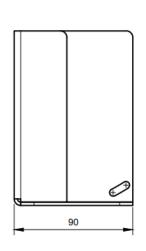
- sheet metal SS 316L
- incl. M5x10 for sensor assembly on mount
- fixing mount depends on substrate, fixing devices not included

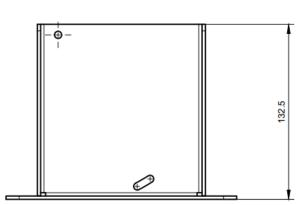
















Applicable with:

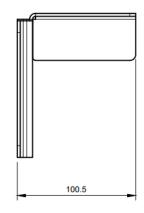
- TI 2000 T
- TI 500 T
- TI 200 T

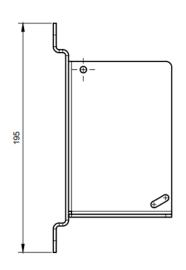
Additional information:

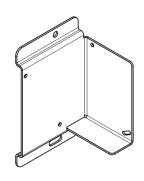
- sheet metal SS 316L
- incl. M5x10 for sensor assembly on mount
- fixing mount depends on substrate, fixing devices not included

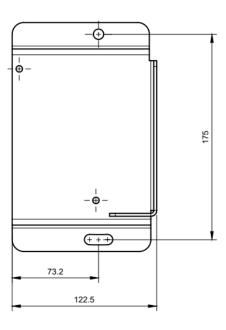
















Applicable with:

- TI 2000 T
- TI 500 T
- TI 200 T

Additional information:

- sheet metal SS 316L
- incl. M5x10 for sensor assembly on mount
- fixing mount depends on substrate, fixing devices not included



